

# Regions Charting New Directions: Metropolitan Business Planning

## **South Bend Economic Summit**

June 21, 2012

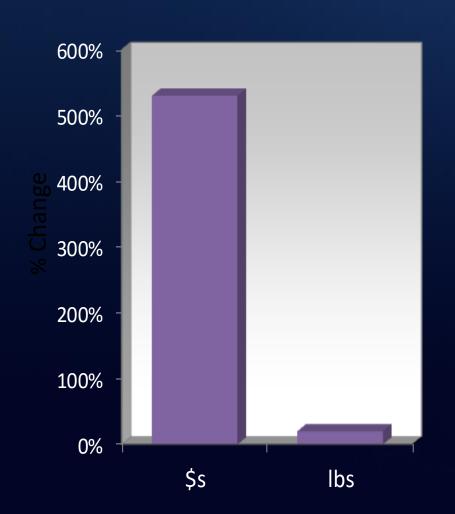
Robert Weissbourd

# Agenda

- >> Drivers of the Next Economy
- "Metro-Economics"
- Metropolitan Business Planning (from theory to practice)
- Understanding Your Economy
- Key Lessons and Discussion

# The Global Economy is Undergoing a Fundamental Transformation, Driven by Knowledge Assets

#### **GDP Growth, 1950-2000**

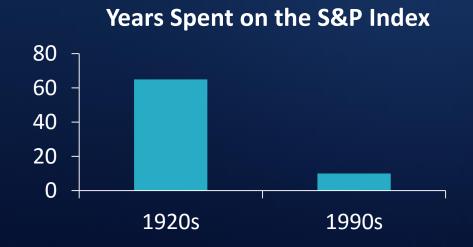


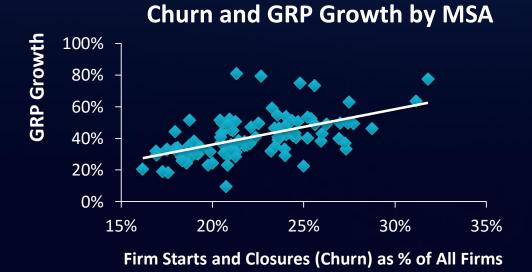
- Human Capital
- Information technologies
- Product innovation; flexible customization
- Firm, consumer and knowledge networks
- Increasing returns; divergence

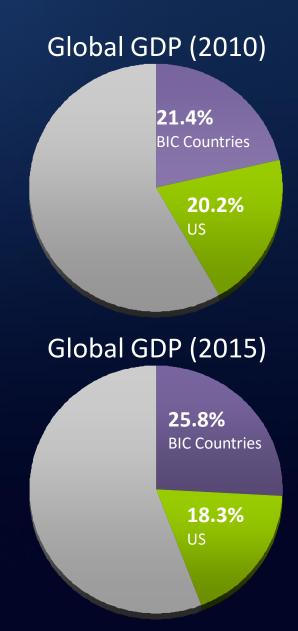


# As a Result, the Economy is More Dynamic

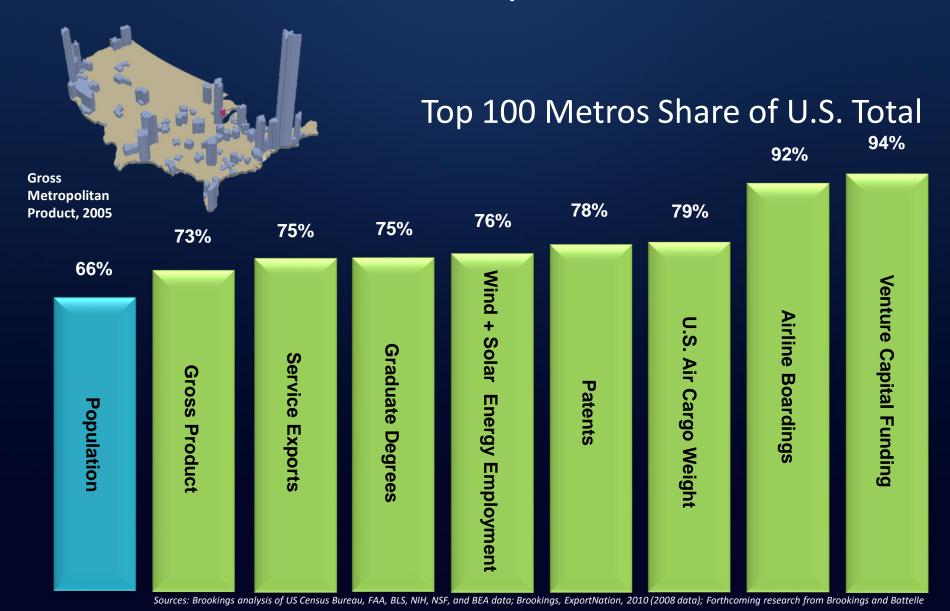
-- and Global







# ...and Centered in Metropolitan Areas



# Agenda

- > Driver's of the Next Economy
- >> "Metro-Economics"
- Metropolitan Business Planning (from theory to practice)
- Understanding Your Economy
- Key Lessons and Discussion

### **How Metro Economies Grow**

- Metro economy = total value of goods and services produced in the region
- Growth is inherently business sector growth (number, size and profitability of firms)
- Business sector grows through firm creation, growth and location decisions (retention and attraction)
- Firm creation, growth and location depend upon increases in efficiency and productivity (of firm and system, including product innovation)

Core Question: What attributes of the region increase efficiency and productivity, leading to business sector growth?

What Makes Metropolitan Regions more Productive in the Next Economy? New Growth Theory **Economic** Geography **Institutional Economics** 

# Metros Can Enable People and Firms to Concentrate and Achieve Efficiencies



Act Comprehensively – The Whole is Greater than the Sum of the Parts.


Customize and Build on Distinctive Assets.

Develop Institutional Capacity and Intentionality.

Five Market Levers
Drive Regional
Economic
Performance

Create Effective
Public & Civic
Culture &
Institutions





Enhance Regional Concentrations/ Clusters

Leverage
Points
for Sustainable
and Inclusive
Prosperity

Deploy
Human Capital
Aligned with
Job Pools





Increase Spatial Efficiency



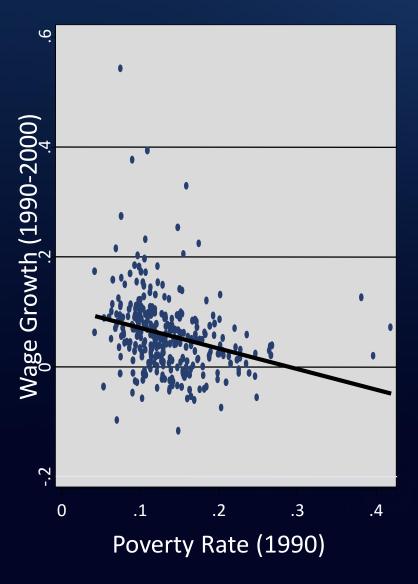
Develop
InnovationEnabling
Infrastructure

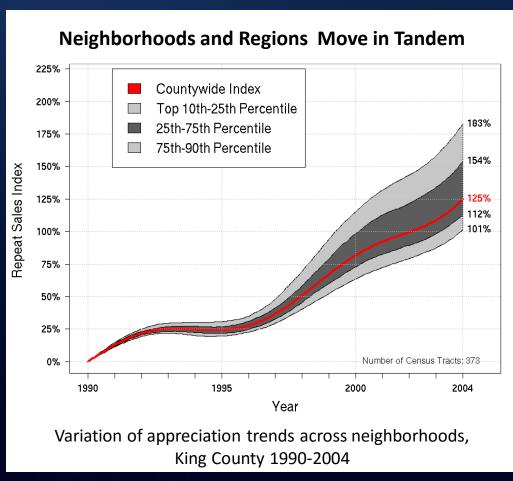


"... poverty has no causes. Only prosperity has causes. Analogically, heat is a result of active processes; it has causes. But cold is not the result of any processes; it is only the absence of heat. Just so, the great cold of poverty and economic stagnation is merely the absence of economic development. It can be overcome only if the relevant economic processes are in motion."

-- Jane Jacobs

# Equity and Opportunity are Good for Business





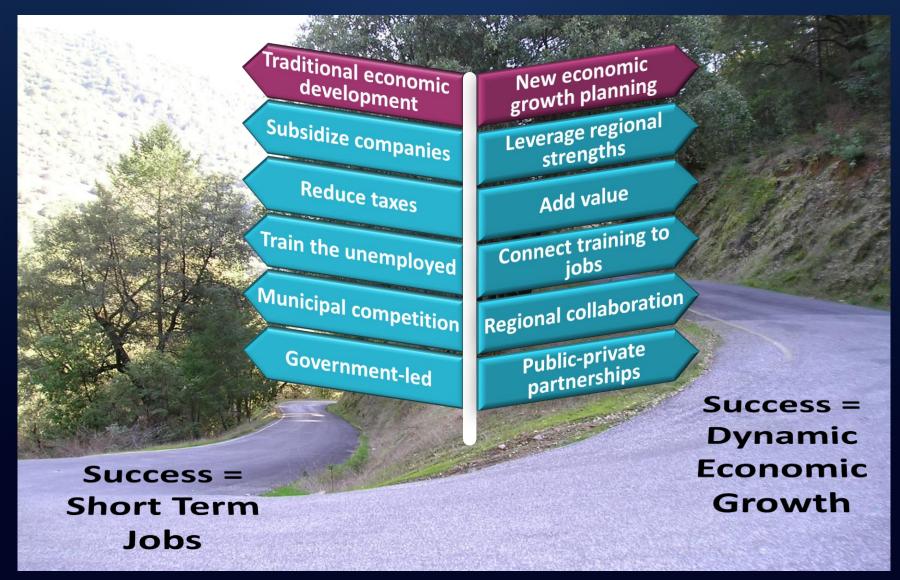
The Pieces of Economic Development ...



## Succeed or Fail "In Context" of Each Other



# New Approaches for the Next Economy



# Agenda

- Driver's of the Next Economy
- "Metro-Economics"
- >> Metropolitan Business Planning (from theory to practice)
- Understanding Your Economy
- Key Lessons and Discussion

# Metropolitan Business Planning: A New Way of Doing Business

O Grounded in Economics and Business

Comprehensive, ActionableStrategies

**○ NOT Plans** — Enterprises

Continuous Process and Improvement



# Business Planning: A Proven Discipline for Comprehensive, Effective Action

- Identify regional assets/opportunities
- Develop customized strategies
- Turn strategies into concrete actions
- Build institutional capacity
- Execute

# Metropolitan Business Planning Regional Economy Mission and Vision Market Analysis **Identify Strategies and Goals** Specify Products, Services and Policies **Operational Planning** Financial Planning Performance Monitoring

# Pilot Metro Business Planning Regions















# A Plan for Economic Growth and Jobs

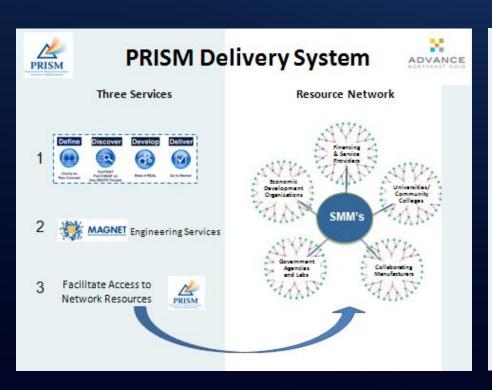


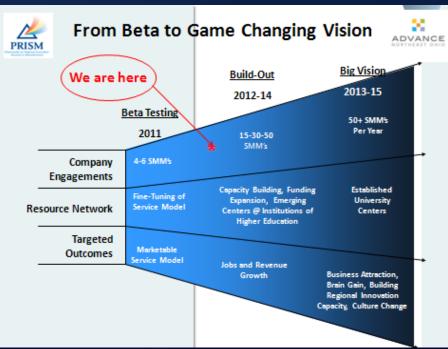
March 2012 Draft Update

## Metropolitan Business Plans in Action

#### **Northeast Ohio**

Partnership for Regional Innovation Services in Manufacturing (PRISM)



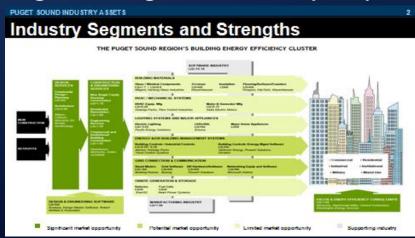


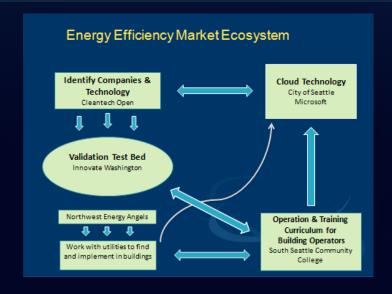
## Metropolitan Business Plans in Action

### **Puget Sound (Seattle)**

**Building Energy-Efficiency Testing and Integration Center (BETI)** 

Strategic focus: The huge and growing energy efficiency opportunity Prosperity •\$300 Billion invested in energy \$39 Billion efficiency technologies \$140 Billion and infrastructure, (2013)U.S. market 2004 \$88 Billion Industry \$700 Billion \$75 Billion projected U.S. \$51 Billion spending in 2030







# **Developing Institutional Capacity**

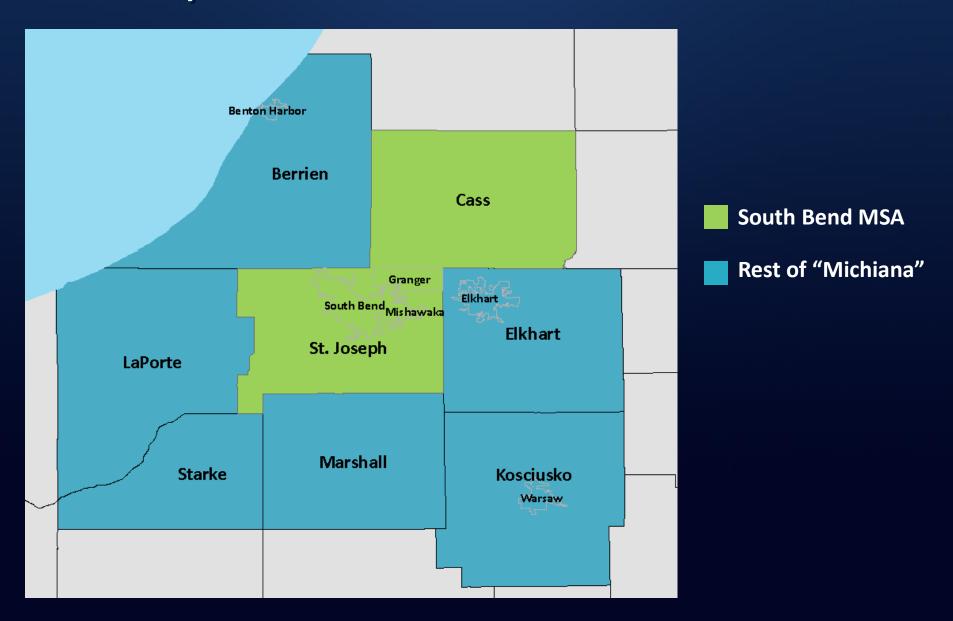
- Engage stakeholders across public, private and civic sectors
- Iterate analysis/strategy and institutional development
  - High-level (e.g., C-suite) leadership group/steering committee
  - Day-to-day (staff-level) working teams
  - Expert/business/practitioner teams for specific strategies and initiative development
  - Strategy is coordinated; Implementation is distributed



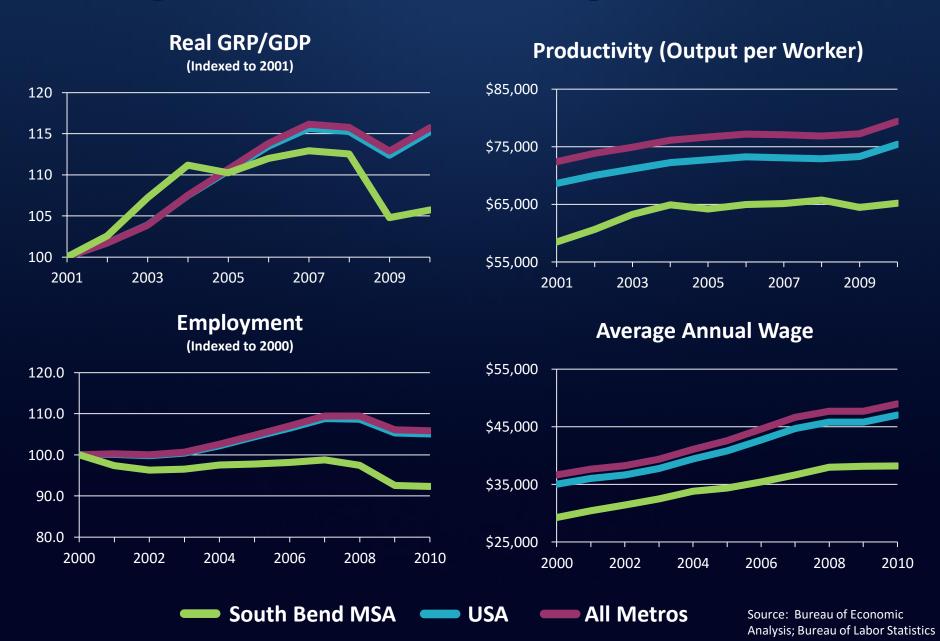
# Agenda

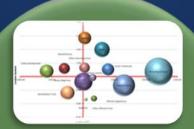
- >> Driver's of the Next Economy
- "Metro-Economics"
- Metropolitan Business Planning (from theory to practice)
- Understanding Your Economy
- Key Lessons and Discussion

# Understanding the South Bend Region's Economy



# The Big Picture: Restructuring?





Enhance Regional Concentrations/ Clusters

Enhance Regional Concentrations/ Clusters

> Leverage Points

for Sustainable and Inclusive Prosperity Deploy Human Capital Aligned with Job Pools





**Create Effective** 

**Public & Civic** 

Culture &

Institutions

Increase Spatial Efficiency Develop Innovation-Enabling Infrastructure

# **Analyzing Clusters**

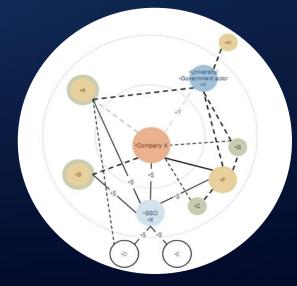
Enhance Regional Concentrations/ Clusters

Current Concentrations: Assets, Legacies and Bets

Cluster Dynamics and Drivers

Cluster Organization







# Opportunities to Target, Redeploy



#### **Legacies?** (3-digit NAICS, employment)

#### **Manufacturing**

- Concentrations in primary and fabricated metals, machinery, electrical, chemical, transportation equipment, plastics
- Connections to nearby orthopedic devices and RV/manufactured housing clusters?
- Specific sub-segments growing?

#### **Assets**

#### Education

 Leverage university strengths to support private sector?

#### **Communications Technology**

 High employment growth; High LQ; high wage; high productivity; low absolute employment

#### **Biotech/Life Sciences**

Tie in with hospitals or Notre Dame research?

Growth industries that build on South Bend assets?

**Bets** 



**Enhance** Regional

**Deploy Human Capital** Aligned with Job Pools

Deploy Human Capital

Aligned with Job Pools





Concentrations

Institutions Leverage **Points** 

**Create Effective Public & Civic** 

Culture &

for Sustainable and Inclusive **Prosperity** 



**Increase Spatial** Efficiency



Develop Innovation-Enabling Infrastructure

# Understanding Human Capital Dynamics

Deploy Human Capital Aligned with Job Pools

Status, Attraction and Retention

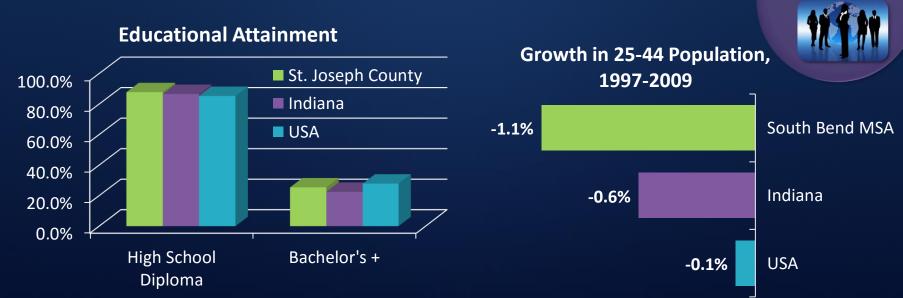
Segmentation, Skills Match and Labor Market Efficiency

Opportunity and Mobility





# High-end Production, Weak Retention



16 Colleges and Universities → High Production of Human Capital



Skills mismatch?
Which jobs/
industries will
help retain recent
grads?

Deploy

Human Capital Aligned with Job Pools



Enhance Regional Concentrations Develop Innovation-Enabling Infrastructure

Create Effective Public & Civic Culture & Institutions



Leverage Points

for Sustainable and Inclusive Prosperity Deploy Human Capital Aligned with Job Pools





Increase Spatial Efficiency



Develop Innovation-Enabling Infrastructure **Cultivating Innovation** 

- Innovation Pipeline
- Cluster-based innovation
- Innovation ecosystem



University/ Industry driven innovation

#### Research

- Universities
- Centers of excellence
- Industry


Commercialization

Start-up

Growth company

# Weak Indicators Across Pipeline







University/ Industry driven innovation

#### Research

- Universities
- Centers of excellence
- Industry

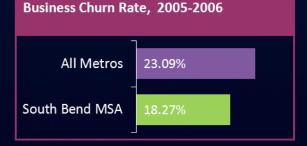
Commercialization

Start-up

Growth company

Increase university commercialization? Explore cluster-based innovation opportunities?







Enhance Regional Concentrations

Deploy Human Capital Aligned with Job Pools Increase Spatial Efficiency



Create Effective Public & Civic Culture & Institutions



Leverage Points

for Sustainable and Inclusive Prosperity



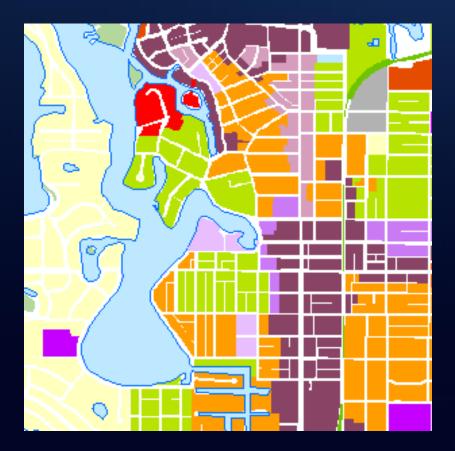
Increase Spatial Efficiency



Develop Innovation-Enabling Infrastructure


# **Enhancing Spatial Efficiency**

- Urban Growth Form
- Connectedness and Mobility









# Strong Transportation Assets and Relatively Dense

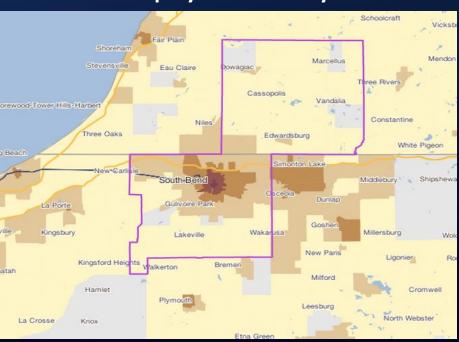
South Shore Line South Bend Airport TRANSPO St. Joe Valley Metronet



#### **Residential Density**

# Shoreham Stevensville Eau Claire Dowagiac Marcellus Mendo Three Rivera Cassopolis Vandalia Constantine Three Oaks Shorewood: Tower Hills-Harbert Niles Edwardsburg White Pige20 Simonton Lake South-Bend Cace63 Dunlap Goshen Milddebury Shipshew Aville Kingsbury Lakeville Wakarusa New Paris Rogstord Heights Walkerton Bremen Hamlet Plymouth Leesburg North Webster

#### **Employment Density**



Connections across broader region? Jobs-housing mismatch?









Enhance Regional Concentrations

Deploy Human Capital Aligned with Job Pools



Create Effective Public & Civic Culture & Institutions



Leverage Points

for Sustainable and Inclusive Prosperity



Increase Spatial Efficiency




Develop Innovation-Enabling Infrastructure

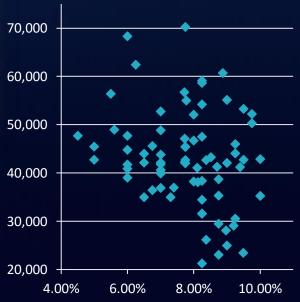
# **Achieving Good Governance**

Create Effective
Public & Civic
Culture &
Institutions

- Fragmentation
- Tax/Value Proposition
- Governance



## GDP Per Capita vs. Sales Tax Rate (Illustrative)



## Compete on High Value instead of Low Costs



#### **BUSINESS COSTS COMPARISON**

#### **INDIANA vs. Midwest** Illinois, Iowa, Kentucky, Michigan, Minnesota, Missouri,

#### CORPORATE INCOME TAX RATE Source-Tax Foundation, 2012 State Business Tax Climate Index

7.5% by July 2013 7% by July 2014 6.5% by July 2015

9.5% lowa 4% - 6% 9.8% Missouri 6.25%

\*\*\*Ohio Gross Receipts Tax 0.26%

\*Indiana uses the SINGLE-SALES FACTOR for apportioning corporate income tax. The Indiana portion of a corporation's tax liability is based solely on the portion of the company's sales in Indiana. Tax reduction approved by Indiana Legislature, 2011.

at a 7% rate and one at a 2.5% rate.

\*\*\*Ohio does not have a corporate income tax but does have a gross receipts tax known as the Ohio Commercial Activities Tax.

#### INDIVIDUAL INCOME TAX RATE 3.4%

Source-Tax Foundation, 2012 State Business Tax Climate Index

0.36% - 8.98% Kentucky 2% - 6% 4.35% 5.35% - 7.85% Minnesota 0.587% - 5.925%

#### PROPERTY TAX INDEX RANK

Source-Tax Foundation, 2012 State Business Tax Climate Index

lowa 36 Kentucky 19 30 Michigan Minnesoto Missouri Ohio 33

Services/initiatives that might be efficiently coordinated, streamlined?

Most important public goods and services to industry, residents? Quality of these?

Create Effective **Public & Civic** Culture &

Institutions

- Regulatory processes (permitting, licensing, inspections, etc.) onerous for businesses?
- Alignment of ED programs, organizations?
- Govt 2.0: engaging firms and citizens, transparency, flexibility, use of public data for economic growth, ...?

# Illustrative Strategy Development



## **Potential Strategy**

Industry Innovation Center of Excellence (advanced medical manufacturing)

Predevelopment barriers (assembly, product and market development, etc.)

Targeted, employerdriven workforce training

Strong research assets at Notre Dame, esp. in Microsensing Biomedical Diagnostics and Nanotechnology

**Proximity to Warsaw's Medical Devices cluster** 

Legacy manufacturing assets and human capital in need of redeployment

# Agenda

- Driver's of the Next Economy
- "Metro-Economics"
- Metropolitan Business Planning (from theory to practice)
- Understanding Your Economy
  - Key Lessons and Discussion

Economic
Development
in the Next
Economy

Global, Knowledge Economy

Specialization and Dynamism

**Intentionality** 

**Build on Your Assets** 

Coordinated, Cross-Sectoral, Flexible, Adaptive, Open, Information-Rich, Inclusive, Entrepreneurial Compete on Value-Added (not low-cost)

# DISCUSSION



# Regions Charting **New Directions: Metropolitan Business Planning**

## **South Bend Economic Summit**

June 21, 2012

Robert Weissbourd